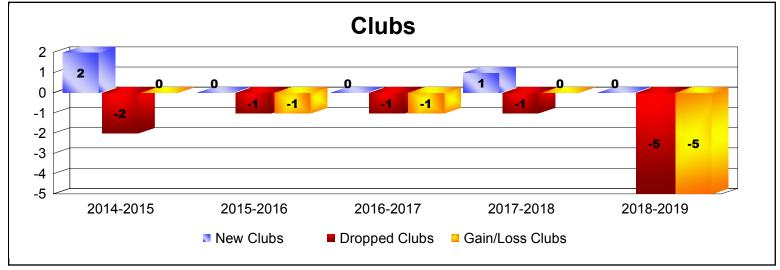
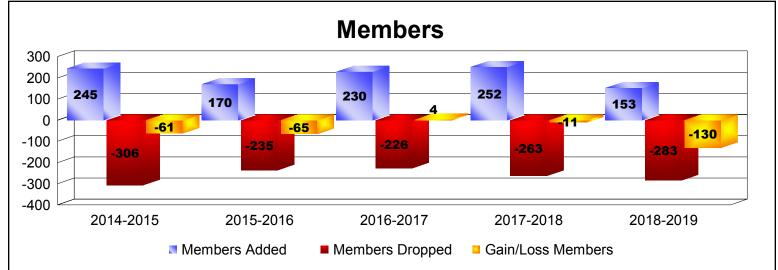
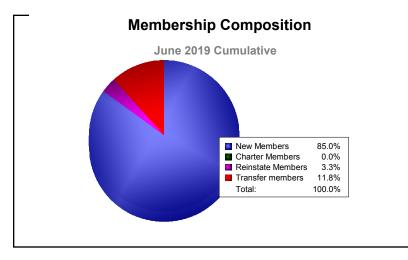
District 17 A

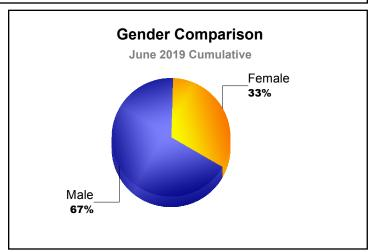
As of June 2019 Cumulative

Year	New Clubs	Dropped Clubs	Gain/ Loss Clubs	New Members	Charter Members	Reinstate Members	Transfer Members	Total Member Added	Total Members Dropped	Gain/ Loss Members
2014-2015	2	-2	0	168	57	8	12	245	-306	-61
2015-2016	0	-1	-1	155	1	6	8	170	-235	-65
2016-2017	0	-1	-1	202	1	13	14	230	-226	4
2017-2018	1	-1	0	215	22	3	12	252	-263	-11
2018-2019	0	-5	-5	130	0	5	18	153	-283	-130
Average	1	-2	-1	174	16	7	13	210	-263	-53









MBR0065 Page 1 of 1 10/3/2019 3:10:08PM